

GeneralAire<sup>®</sup> Fan-Assist Evaporative Humidifier Model GF4400A Residential Whole-House

# **Spec Sheet**

GF4400A	
Туре	Fan-Assist Evaporative Humidifier
GPD (Based on 120° F Plenum Temperature)	19
Dimensions (Inches; HxWxD)	15.75 H x 16.63 W x 6.75 D
Weight (Pounds)	10
Fan dB	48
Replacement Vapor Pad®	GA35 (Replace 1-2 Times Per Season)
Home Size (Square Feet)	To 4,400
Installation	Vertical Supply Plenum (Only)
Plenum Opening (Inches; HxW)	12.13 x 12.63
Pallet Quantity	30
Cabinet Construction	UV-Stable Automotive Grade Plastic
Humidistat	GFX4
Voltage (Volts)	120 - 4400 is equipped with a 6' length plug-in receptacle cord
Warranty (Years)	5
In The Box	Humidifier, GFX4 Humidistat, Solenoid Valve, Vapor Pad <sup>®</sup> , Tee Valve Quick Connect, Installation Instructions, Template, Parts.

### Accessories



GFX4 Automatic Humidistat Included With Model 4400A



**NEW!** 





The Hinged Cover Means Not Having To Lift On A Heavy Fan and Motor to Change the Vapor Pad.



Designed & Assembled in Michigan, USA



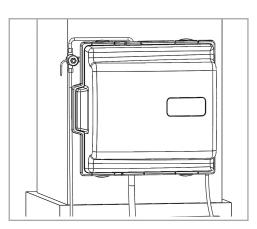
GeneralAire<sup>®</sup> Fan-Assist Evaporative Humidifier Model GF4400A Residential Whole-House

## **Spec Sheet**

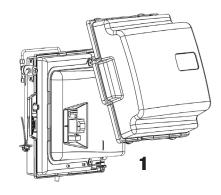


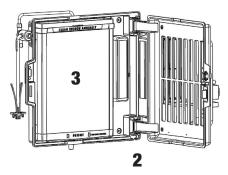
### Model 4400A Fan-Assist Evaporative Humidifier Features:

- 19 GPD
- Hinged door for easy maintenance
- · Stainless steel water distribution tube for hot water supply
- Coverage for up to a 4,400 sq. ft. home
- Quiet Cross-Flow Fan
- GFX4 digital automatic humidistat controls the furnace blower motor
- UV-stable automotive-grade plastic
- A low-profile design



For a Supply Plenum Installation Only





The Hinged Door Opening

Lift off the Cover
Swing the Door Open
Replace the Vapor Pad®

The fan and motor stay inside the humidifier during maintenance.

Our Brands



**GA35** 

Canadian General Filters

Limited

idifier Vapor Pad

GeneralAire

400 Midwest Rd. Toronto, ON M1P 3A9 Canada Toll Free: (888) 216-9184 www.generalaireiaq.ca sales@GeneralAirelAQ.ca

### Installation:

Vertical supply plenum (only) of any forced air furnace

## **Installs Quickly & Easily**

#### **Maintenance:**

Change the GA35 Vapor Pad<sup>®</sup> at least once per year

### **Product Support:**

- Installation Manual
- Home Owner Brochure
- www.generalairelAQ.ca
- Tech Support (866) 476-5101

arone 🗸

